Drilling and countersink tools The universal product range for industry and professional trade





TRUST BLUE

- Drilling and countersink tools from a single source
- Drills and countersinks for nearly all materials and applications
- Highest degree of quality for precise and neat results

Drilling and countersink tools Table of contents



3 6 8

10 12

13

Drilling tools



HSS spiral drills

 DIN 338 HSSG N STEEL spiral drills DIN 338 HSSE N INOX spiral drills
HSS step drills



- HSS step drills
- HSS step drills with HICOAT coating HC-FEP

Countersink tools

HSS conical countersinks

14 HSS DIN 335 C 90° conical countersinks 16 HSSE DIN 335 C 90° conical countersinks, Co5 type 17 HSS DIN 335 C 90° conical countersinks with HICOAT coating HC-FEP 18 UGT HSS DIN 335 C 90° conical countersinks with unequal pitch 19 UGT HSSE DIN 335 C 90° conical countersinks with unequal pitch, Co5 type 20 HSS DIN 334 C 60° conical countersinks 21





HSS flat countersinks

HSS DIN 373 flat countersink quality grade fine for through hole	24
HSS DIN 373 flat countersink quality grade medium for through hole	24
HSS DIN 373 flat countersinks for tapping hole	25



TC ground contact countersinks

26

22

Drilling tools HSS spiral drills



Drilling tools with cross grinding for industrial uses. Fully ground, right-hand turning versions that produce precise drill holes thanks to their high concentricity and exact centring. PFERD offers spiral drills in the STEEL (118° point angle) and INOX (135° point angle) types.

Advantages:

- Very good chip removal.
- High concentricity.
- Exact centring and low feed force thanks to cross grinding.

Applications:

Drilling

Recommendations for use:

- Observe the recommended rotational speed.
- When drilling metals, use a high-quality cutting oil or cooling lubricant, if possible. This facilitates smooth running and extends the drill tool life. Exception: when working on aluminium, use kerosene instead of cutting oil.
- In order to avoid corrosion, remove any particles which develop when working on stainless steel (INOX) from the workpiece. Clean the workpiece chemic ally or mechanically (etching/polishing, etc.).

Safety notes:



Matching tool drives:

- Power drills
- Column drills
- Machine tools
- Robot

HSSG (M2) STEEL 118° type



- Suitable for universal use on steel, cast steel, grey cast iron, annealed cast iron, bronze, brass, aluminium.
- Easy centring.
- Long tool life.
- Good chip removal.

HSSE Co5 (M35) INOX 135° type



- Particularly well suited for tough and hard materials, such as alloyed and highstrength steel, stainless steel (INOX).
- Robust tip profile.
- Very long tool life.
- Good chip removal.
- Very good temperature resistance due to Co content.

Example applications for STEEL/INOX HSS spiral drills

Dia. Applications [mm] 1.6 Core hole for M2 thread

- 2.5 Core hole for M3 thread, drilled hole dia. for blind and special blind rivets dia. 2.4 mm
- 3.1 Drilled hole dia. for blind and special blind rivets dia. 3.0 mm
- 3.3 Core hole for M4 thread and drilled hole dia. for blind and special blind rivets dia. 3.2 mm
- 3.5 Core hole for metric fine thread MF 4 x 0.5 mm
- 4.0 Core hole for metric fine thread MF 4.5 x 0.5 mm
- 4.1 Drilled hole dia. for blind and special blind rivets dia. 4.0 mm
- 4.2 Core hole for M5 thread
- 4.5 Core hole for metric fine thread MF 5 x 0.5 mm
- 5.0 Core hole for M6 thread and metric fine thread MF 5.5 x 0.5 mm
- 5.1 Drilled hole dia. for blind and special blind rivets dia. 5.0 mm

Dia. [mm]	Applications							
5.2	Drilled hole dia. for blind and special blind rivets dia. 5.1 mm							
5.3	Drilled hole dia. for blind and special blind rivets dia. 5.2 mm							

- 5.5 Core hole for metric fine thread MF 6 x 0.5 mm
- 6.0 Core hole for M7 thread
- 6.5 Core hole for metric fine thread MF 7 x 0.5 and drilled hole dia. for blind and special blind rivets dia. 6.4 mm
- 6.8 Core hole for M8 thread
- 7.0 Core hole for metric fine thread MF 8 x 1 mm
- 7.5 Core hole for metric fine thread MF 8 x 0.5 mm
- 8.0 Core hole for metric fine thread MF 9 x 1 mm
- 8.5 Core hole for M10 thread and metric fine thread MF 9 x 0.5 mm
- 9.0 Core hole for metric fine thread MF 10 x 1 mm

Dia. Applications [mm]

- 9.5 Core hole for metric fine thread MF 10 x 0.5 mm
- 10.0 Core hole for metric fine thread MF 11 x 1 mm
- 10.2 Core hole for M12 thread
- 10.5 Core hole for metric fine thread MF 12 x 1.5 mm
- 11.0 Core hole for metric fine thread MF 12 x 1 mm
- 11.5 Core hole for metric fine thread MF 12 x 0.5 mm and metric fine thread MF 13 x 1.5 mm
- 12.0 Core hole for M14 thread and metric fine thread MF 13 x 1 mm
- 12.5 Core hole for metric fine thread MF 13 x 0.5 mm and metric fine thread MF 14 x 1.5 mm
- 13.0 Core hole for metric fine thread MF 14 x 1 mm

Fully ground spiral drill with cross grinding

PFERD drills are completely ground spiral drills: they are precision ground both in the chip flute and the guide chamfer as well as at the drill tip. They also have cross grinding. This drill is suitable for highly precise positioning on the workpiece and supports centring during drilling. This grinding finish even cuts at the centre of the drill tip and reduces the feed forces during use. Spiral drills with cross grinding are suitable for purposes including machining of difficultto-machine materials like chromium-nickel steel.



To determine the recommended cutting speed range [m/min], please proceed as follows:

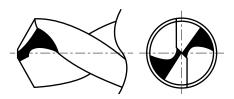
- Select the material group to be machined.
- 2 Select the type.
- Sestablish the cutting speed range.

To determine the recommended rotational speed range [RPM], please proceed as follows:

- Select the required diameter.
- The cutting speed range and the diameter determine the recommended rotational speed range.

Material group	qu	🛛 Туре	Outting speed		
Steel,	Steels up to 700 N/mm ² (< 220 HB)	Construction steels, carbon steels,	STEEL	25–35 m/min	
cast steel	Steels	tool steels, alloyed and non-alloyed steels, case-hardened steels, cast steel	STEEL	20–25 m/min	
	over 700 N/mm ² (> 220 HB)		INOX	20-25 11/1111	
Stainless steel (INOX)	Rust and acid-resistant steels	Austenitic and ferritic stainless steels	INOX	10–20 m/min	
	Soft non-ferrous metals	Aluminium alloys	STEEL	30–60 m/min	
Non-ferrous	Soft fior ferrous frictals	Brass, copper, zinc	INOX	50 00 11/11/1	
metals	Hard non-ferrous metals	Bronze, titaniumium/titanium alloys, hard aluminium alloys (high Si con-	STEEL	25–50 m/min	
	That u Holf-Terrous metals	tent)	INOX	25-50 117 1111	
Cast iron	Grey cast iron,	Cast iron with flake graphite EN-GJL (GG), with nodular graphite/nod- ular cast iron EN-GJS (GGG), white	STEEL	10–25 m/min	
Cast Iron	white cast iron	annealed cast iron EN-GJMW (GTW), black cast iron EN-GJMB (GTS)	INOX	10-25 117 1111	
Plastics,	Fibre-reinforced thermoplasti	cs	STEEL		
other materials	and duroplastics, hard rubber, wood		INOX	15–40 m/min	







Drilling tools HSS spiral drills



Example: Spiral drill,

Spiral drill, SPB DIN 338 HSSG N 12,0 STEEL, Tool dia. 12 mm. Steels up to 700 N/mm² Cutting speed: 25–35 m/min. **Rotational speed range: 650–950 RPM**

4	O Cutting speeds [m/min]								
Tool dia.	10	15	20	25	30	35	40	50	60
[mm]				Rotati	onal spe	eds [RPIV	1]		
1.00	3,200	4,800	6,350	7,950	9,550	11,150	12,750	15,900	19,100
1.50	2,100	3,200	4,250	5,300	6,350	7,450	8,500	10,600	12,750
1.60	2,000	3,000	4,000	5,000	6,000	7,000	8,000	10,000	12,000
2.00	1,600	2,400	3,200	4,000	4,800	5,550	6,350	7,950	9,550
2.50	1,250	1,900	2,550	3,200	3,800	4,450	5,100	6,350	7,650
3.00	1,050	1,600	2,100	2,650	3,200	3,700	4,250	5,300	6,350
3.10	1,000	1,550	2,050	2,600	3,100	3,600	4,100	5,150	6,200
3.30	950	1,450	1,950	2,400	2,900	3,400	3,850	4,850	5,800
3.40	900	1,400	1,900	2,350	2,800	3,300	3,750	4,700	5,600
3.50	900	1,350	1,800	2,300	2,750	3,200	3,650	4,550	5,450
3.60	900	1,350	1,800	2,250	2,650	3,100	3,550	4,450	5,300
4.00	800	1,200	1,600	2,000	2,400	2,800	3,200	4,000	4,800
4.10	800	1,150	1,550	1,950	2,350	2,750	3,100	3,900	4,650
4.20	800	1,150	1,550	1,900	2,300	2,650	3,050	3,800	4,550
4.40	750	1,100	1,450	1,800	2,200	2,550	2,900	3,600	4,350
4.50	700	1,050	1,400	1,750	2,100	2,500	2,850	3,550	4,250
5.00	650	950	1,250	1,600	1,900	2,250	2,550	3,200	3,800
5.10	650	950	1,250	1,550	1,900	2,200	2,500	3,150	3,750
5.20	650	950	1,250	1,550	1,850	2,150	2,450	3,050	3,700
5.30	600	900	1,200	1,500	1,800	2,100	2,400	3,000	3,600
5.50	600	850	1,150	1,450	1,750	2,050	2,300	2,900	3,450
6.00	550	800	1,050	1,350	1,600	1,850	2,100	2,650	3,200
6.50	500	750	1,000	1,250	1,450	1,700	1,950	2,450	2,950
6.80	450	700	950	1,200	1,400	1,650	1,900	2,350	2,800
7.00	450	700	900	1,150	1,350	1,600	1,800	2,300	2,750
7.50	450	650	850	1,050	1,250	1,500	1,700	2,100	2,550
8.00	400	600	800	1,000	1,200	1,400	1,600	2,000	2,400
8.50	400	550	750	950	1,100	1,300	1,500	1,850	2,250
9.00	350	550	700	900	1,050	1,250	1,400	1,750	2,100
9.50	350	500	650	850	1,000	1,150	1,350	1,700	2,000
10.00	300	500	650	800	950	1,100	1,250	1,600	1,900
10.20	300	500	650	800	950	1,100	1,250	1,600	1,900
10.50	300	450	600	750	900	1,050	1,200	1,500	1,800
11.00	300	450	600	700	850	1,000	1,150	1,450	1,750
11.50	300	400	550	700	850	1,000	1,100	1,400	1,700
12.00	250	400	550	650	800	950	1,050	1,350	1,600
12.50	250	400	500	650	800	900	1,000	1,300	1,550
13.00	250	350	500	600	750	850	1,000	1,250	1,450



Drilling tools HSS spiral drills




DIN 338 HSSG N STEEL spiral drills

High-performance drilling tools in the STEEL in HSSG (M2) type for industrial uses. Fully ground, right-hand turning version with cross grinding.

Materials that can be worked:

steel, aluminium, brass, bronze, cast, plastics



d₁ [mm]	l₂ [mm]	ا ₁ [mm]	α	Helix angles β	Type STEEL		Description
					EAN 4007220		
1.00	10	24	1100	25.200		10	
1.00	12	34	118°	25–30°	164570	10	SPB DIN 338 HSSG N 1,0 STEEL
1.50	18 20	40	118°	25–30°	166345	10	SPB DIN 338 HSSG N 1,5 STEEL
1.60 2.00	20	43 49	118°	25–30° 25–30°	169315 166383	10 10	SPB DIN 338 HSSG N 1,6 STEEL SPB DIN 338 HSSG N 2,0 STEEL
2.00	30		118 118°	25-30°		10	
		57			166413	10	SPB DIN 338 HSSG N 2,5 STEEL
3.00 3.10	33 36	61 65	118°	25–30°	166536 166550	10	SPB DIN 338 HSSG N 3,0 STEEL
3.10	36	65	118 118°	25–30° 25–30°	166581	10	SPB DIN 338 HSSG N 3,1 STEEL SPB DIN 338 HSSG N 3,3 STEEL
3.40	39	70	118°	25–30° 25–30°	166888	10	SPB DIN 338 H35G N 3,3 STELL SPB DIN 338 HSSG N 3,4 STEEL
3.50	39	70	118°	25–30° 25–30°	166895	10	SPB DIN 338 HSSG N 3,4 STEEL SPB DIN 338 HSSG N 3,5 STEEL
3.60	39	70	118°	25–30° 25–30°	166901	10	SPB DIN 338 HSSG N 3,6 STEEL
4.00	43	75	118°	25–30° 25–30°	166949	10	SPB DIN 338 H33G N 3,0 STELL SPB DIN 338 HSSG N 4,0 STELL
4.00	43	75	118°	25–30° 25–30°	166956	10	SPB DIN 338 HSSG N 4,0 STELL SPB DIN 338 HSSG N 4,1 STELL
4.10	43	75	118°	25–30°	166994	10	SPB DIN 338 HSSG N 4,1 STEEL
4.40	43	80	118°	25–30°	167007	10	SPB DIN 338 HSSG N 4,2 STEEL
4.40	47	80	118°	25–30°	167014	10	SPB DIN 338 HSSG N 4,4 STEEL
5.00	52	86	118°	25-30°	167021	10	SPB DIN 338 HSSG N 5,0 STEEL
5.10	52	86	118°	25-30°	167038	10	SPB DIN 338 HSSG N 5,1 STEEL
5.20	52	86	118°	25-30°	167045	10	SPB DIN 338 HSSG N 5,2 STEEL
5.30	52	86	118°	25-30°	167052	10	SPB DIN 338 HSSG N 5,3 STEEL
5.50	52	93	118°	25-30°	167069	10	SPB DIN 338 HSSG N 5,5 STEEL
6.00	57	93	118°	25-30°	167076	10	SPB DIN 338 HSSG N 6,0 STEEL
6.50	63	101	118°	25-30°	167083	10	SPB DIN 338 HSSG N 6,5 STEEL
6.80	69	109	118°	25-30°	167090	10	SPB DIN 338 HSSG N 6,8 STEEL
7.00	69	109	118°	25–30°	167106	10	SPB DIN 338 HSSG N 7,0 STEEL
7.50	69	109	118°	25–30°	167113	10	SPB DIN 338 HSSG N 7,5 STEEL
8.00	75	117	118°	25–30°	167120	10	SPB DIN 338 HSSG N 8,0 STEEL
8.50	75	117	118°	25–30°	167137	10	SPB DIN 338 HSSG N 8,5 STEEL
9.00	75	125	118°	25–30°	167151	10	SPB DIN 338 HSSG N 9,0 STEEL
9.50	81	125	118°	25–30°	167168	10	SPB DIN 338 HSSG N 9,5 STEEL
10.00	87	133	118°	25–30°	167175	10	SPB DIN 338 HSSG N 10,0 STEEL
10.20	87	133	118°	25–30°	167182	5	SPB DIN 338 HSSG N 10,2 STEEL
10.50	87	133	118°	25–30°	167199	5	SPB DIN 338 HSSG N 10,5 STEEL
11.00	94	142	118°	25–30°	167205	5	SPB DIN 338 HSSG N 11,0 STEEL
11.50	94	142	118°	25–30°	167212	5	SPB DIN 338 HSSG N 11,5 STEEL
12.00	101	151	118°	25–30°	167229	5	SPB DIN 338 HSSG N 12,0 STEEL
12.50	101	151	118°	25–30°	167236	5	SPB DIN 338 HSSG N 12,5 STEEL
13.00	101	151	118°	25–30°	167243	5	SPB DIN 338 HSSG N 13,0 STEEL



DIN 338 HSSG N STEEL spiral drills, 19-piece set

The set contains 19 HSS spiral drills in the STEEL in HSSG (M2) type for industrial uses. The sturdy plastic box protects the tools from dirt and damage. The securing of the HSS spiral drills facilitates the selection and withdrawal of the tools.

Contents:

19 HSS spiral drills, STEEL in HSSG (M2) type, dia. 1.0 to 10.0 mm, graduations in 0.5 mm Materials that can be worked: steel, aluminium, brass, bronze, cast, plastics



Туре		Description
STEEL		
EAN 4007220		
168172	1	SET SPB DIN 338 HSSG N 1-10 STEEL 19

DIN 338 HSSG N STEEL spiral drills, 25-piece set

The set contains 25 HSS spiral drills in the STEEL in HSSG (M2) type for industrial uses. The sturdy plastic box protects the tools from dirt and damage. The securing of the HSS spiral drills facilitates the selection and withdrawal of the tools.

Contents:

25 HSS spiral drills, STEEL in HSSG (M2) type dia. 1.0 to 13.0 mm, graduations in 0.5 mm Materials that can be worked: steel, aluminium, brass, bronze, cast, plastics





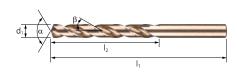




DIN 338 HSSE N INOX spiral drills

High-performance drilling tools in the INOX in HSSE-Co5 (M35) type for industrial uses. Fully ground, right-hand turning version with cross grinding.

Materials that can be worked: steel, stainless steel (INOX), aluminium, brass, bronze, cast, titanium, plastics



d ₁ [mm]	ا _ء [mm]	ا _ء [mm]	α	Helix angles β	Type INOX		Description
					EAN 4007220		
1.00	12	34	135°	36°	167267	10	SPB DIN 338 HSSE N 1,0 INOX
1.50	18	40	135°	36°	167274	10	SPB DIN 338 HSSE N 1,5 INOX
1.60	20	43	135°	36°	167281	10	SPB DIN 338 HSSE N 1,6 INOX
2.00	24	49	135°	36°	167298	10	SPB DIN 338 HSSE N 2,0 INOX
2.50	30	57	135°	36°	167304	10	SPB DIN 338 HSSE N 2,5 INOX
3.00	33	61	135°	36°	167311	10	SPB DIN 338 HSSE N 3,0 INOX
3.10	36	65	135°	36°	167328	10	SPB DIN 338 HSSE N 3,1 INOX
3.30	36	65	135°	36°	167342	10	SPB DIN 338 HSSE N 3,3 INOX
3.40	39	70	135°	36°	167366	10	SPB DIN 338 HSSE N 3,4 INOX
3.50	39	70	135°	36°	167380	10	SPB DIN 338 HSSE N 3,5 INOX
3.60	39	70	135°	36°	167403	10	SPB DIN 338 HSSE N 3,6 INOX
4.00	43	75	135°	36°	167410	10	SPB DIN 338 HSSE N 4,0 INOX
4.10	43	75	135°	36°	167441	10	SPB DIN 338 HSSE N 4,1 INOX
4.20	43	75	135°	36°	167465	10	SPB DIN 338 HSSE N 4,2 INOX
4.40	47	80	135°	36°	167670	10	SPB DIN 338 HSSE N 4,4 INOX
4.50	47	80	135°	36°	167694	10	SPB DIN 338 HSSE N 4,5 INOX
5.00	52	86	135°	36°	167717	10	SPB DIN 338 HSSE N 5,0 INOX
5.10	52	86	135°	36°	167724	10	SPB DIN 338 HSSE N 5,1 INOX
5.20	52	86	135°	36°	167731	10	SPB DIN 338 HSSE N 5,2 INOX
5.30	52	86	135°	36°	167748	10	SPB DIN 338 HSSE N 5,3 INOX
5.50	57	93	135°	36°	167755	10	SPB DIN 338 HSSE N 5,5 INOX
6.00	57	93	135°	36°	167762	10	SPB DIN 338 HSSE N 6,0 INOX
6.50	63	101	135°	36°	167779	10	SPB DIN 338 HSSE N 6,5 INOX
6.80	69	109	135°	36°	167786	10	SPB DIN 338 HSSE N 6,8 INOX
7.00	69	109	135°	36°	167984	10	SPB DIN 338 HSSE N 7,0 INOX
7.50	69	109	135°	36°	167991	10	SPB DIN 338 HSSE N 7,5 INOX
8.00	75	117	135°	36°	168028	10	SPB DIN 338 HSSE N 8,0 INOX
8.50	75	117	135°	36°	168035	10	SPB DIN 338 HSSE N 8,5 INOX
9.00	75	125	135°	36°	168042	10	SPB DIN 338 HSSE N 9,0 INOX
9.50	81	125	135°	36°	168059	10	SPB DIN 338 HSSE N 9,5 INOX
10.00	87	133	135°	36°	168073	10	SPB DIN 338 HSSE N 10,0 INOX
10.20	87	133	135°	36°	168080	5	SPB DIN 338 HSSE N 10,2 INOX
10.50	87	133	135°	36°	168097	5	SPB DIN 338 HSSE N 10,5 INOX
11.00	94	142	135°	36°	168103	5	SPB DIN 338 HSSE N 11,0 INOX
11.50	94	142	135°	36°	168110	5	SPB DIN 338 HSSE N 11,5 INOX
12.00	101	151	135°	36°	168127	5	SPB DIN 338 HSSE N 12,0 INOX
12.50	101	151	135°	36°	168141	5	SPB DIN 338 HSSE N 12,5 INOX
13.00	101	151	135°	36°	168165	5	SPB DIN 338 HSSE N 13,0 INOX

Drilling tools HSS spiral drills



DIN 338 HSSE N INOX spiral drills, 19-piece set

The set contains 19 HSS spiral drills in the INOX in HSSE-Co5 (M35) type for industrial uses. The sturdy plastic box protects the tools from dirt and damage. The securing of the HSS spiral drills facilitates the selection and withdrawal of the tools.

Contents:

19 HSS spiral drills, INOX in HSSE-Co5 (M35) type, dia. 1.0 to 10.0 mm, graduations in 0.5 mm

Materials that can be worked:

steel, stainless steel (INOX), aluminium, brass, bronze, cast, titanium, plastics



Туре		Description
INOX		
EAN 4007220		
168196	1	SET SPB DIN 338 HSSE N 1-10 INOX 19

DIN 338 HSSE N INOX spiral drills, 25-piece set

The set contains 25 HSS spiral drills in the INOX in HSSE-Co5 (M35) type for industrial uses. The sturdy plastic box protects the tools from dirt and damage. The securing of the HSS spiral drills facilitates the selection and withdrawal of the tools.

Contents:

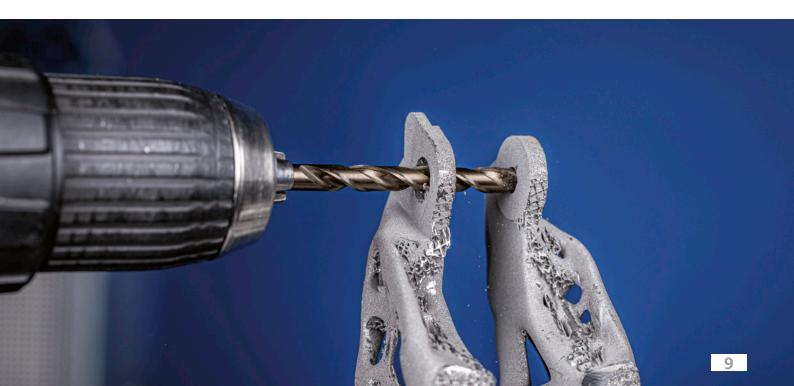
25 HSS spiral drills, INOX in HSSE-Co5 (M35) type dia. 1.0 to 13.0 mm, graduations in 0.5 mm

Materials that can be worked:

steel, stainless steel (INOX), aluminium, brass, bronze, cast, titanium, plastics



Type INOX		Description
EAN 4007220		
168202	1	SET SPB DIN 338 HSSE N 1-13 INOX 25



Drilling tools HSS step drills



Sturdy high-performance tools for burr-free drilling and deburring of sheet metal, pipes and profiles. Materials up to 4 mm thick can be drilled and deburred easily in a single step. PFERD also offers step drills with a high-quality HICOAT coating. To ensure reliable torque transmission, all step drills have a three-surface shaft.

Advantages:

- Drilling and deburring in a single step.
 Completely smooth running and a high
- cutting performance. The high-quality drill tip ensures effortless
- centring and drilling.
- The tool taper makes it easier to pull back from drilled plates.
- Chips which do not break are neatly removed as with a spiral drill.
- Built-up edges and cold welding on the blades are prevented.

Materials that can be worked:

- Steel
- Cast steel
- Stainless steel (INOX)
- Non-ferrous metals
- Plastics
- Other materials

Applications:

- Drilling
- Deburring

Recommendations for use:

- Use HSS step drills on sheets, pipes and profiles with a maximum thickness of 4 mm.
- Please refer to the table for the recommended rotational speeds.

Matching tool drives:

- Power drills
- Column drills

Safety note:



To ensure reliable torque transmission, step drills have a three-surface shaft.

HSS type



 Use cutting oil/compressed air as a coolant and lubricant in the case of step drills without a coating.

HSS HICOAT HC-FEP type



- Step drills with a HICOAT coating can also be used with a title addition of coachests
- be used without the addition of coolants. Particularly suitable for work on stainless
- steel (INOX).





Recommended rotational speed range [RPM]

To determine the recommended cutting speed range [m/min], please proceed as follows:

• Select the material group to be machined.

- Select the type.Stablish the cutting speed range.

To determine the recommended rotational speed range [RPM], please proceed as follows:

- O Select the required diameter.
- The cutting speed range and the diameter determine the recommended rotational speed range.

Material grou	q	🛛 Туре	Cutting speed	
	Steels	Construction steels, carbon steels, tool	HSS	20–30 m/min
Steel,	up to 700 N/mm ²	steels, alloyed and non-alloyed steels,	HICOAT HC-FEP	20 30 11/11/1
cast steel	Steels over 700 N/mm ²	case-hardened steels, cast steel	HICOAT HC-FEP	10–20 m/min
Stainless steel (INOX)	Rust and acid-resistant steels	Austenitic and ferritic stainless steels	HICOAT HC-FEP	10–20 m/min
	Soft non-ferrous metals	Aluminium alloys	HSS	20–30 m/min
Non-ferrous	Soft non-remous metals	Brass, copper, zinc	HICOAT HC-FEP	
metals	Hard non-ferrous metals	Bronze, titaniumium/titanium alloys, hard aluminium alloys (high Si content)	HICOAT HC-FEP	20 30 11/11/1
Plastics,	Fibre-reinforced thermoplastics and duroplastics, hard rubber, wood		HSS	10–20 m/min
other materials			HICOAT HC-FEP	

Example:

HSS step drills STB HSS 04-30/10, Step dia. 4–30 mm. Steels up to 700 N/mm². Cutting speed: 20–30 m/min Rotational speed range: 2,400-200 RPM

0	E	Cutting speeds [m/mii	ן]
Step dia.	10	20	30
[mm]]	
4.00	800	1,600	2,400
5.00	640	1,280	1,920
6.00	530	1,060	1,600
7.00	460	920	1,400
8.00	400	800	1,200
9.00	350	700	1,060
10.00	320	640	960
11.00	290	580	880
12.00	270	540	820
14.00	230	460	700
15.00	210	420	640
16.00	200	400	600
18.00	180	360	540
20.00	160	320	480
21.00	150	300	460
22.00	140	280	420
24.00	130	260	400
26.00	120	240	360
27.00	120	240	360
28.00	110	220	340
30.00	100	200	300
33.00	90	180	280
34.00	90	180	280
36.00	90	180	280
37.00	90	180	280
39.00	80	160	240





d,

HSS step drills

HSS step drills for drilling and deburring thin sheets, pipes and profiles made from various materials. To ensure reliable torque transmission, all step drills have a three-surface shaft.

Drill bit dia. range [mm]	No. of drill steps	d₂ [mm]	l, [mm]	Type HSS EAN 4007220		Description
4–12	9	6	65	165867	1	STB HSS 04-12/6
4–20	9	8	75	165874	1	STB HSS 04-20/8
4–30	14	10	100	165881	1	STB HSS 04-30/10
4–39	13	10	107	165898	1	STB HSS 04-39/10
6–37	12	10	100	165904	1	STB HSS 06-37/10

HSS step drills, 3-piece set

The set includes three HSS step drills in the versions 4–12 mm (9 steps), 4–20 mm (9 steps), 4–30 mm (14 steps) for industrial uses. To ensure reliable torque transmission, all step drills have a three-surface shaft.

The sturdy plastic box protects the tools from dirt and damage. The securing of the HSS step drills facilitates the selection and withdrawal of the tools.



Contents	Туре		Description
[pcs.]	HSS		
	EAN 4007220		
3	166109	1	SET STB HSS 3



Drilling tools HSS step drills with HICOAT coating HC-FEP



HSS step drills with premium HICOAT coating HC-FEP are wear resistant and versatile as they can be used to process steel, stainless steel (INOX), non-ferrous metals, thermoplastics and duroplastics. To ensure reliable torque transmission, all step drills have a three-surface shaft.

Step drills with a HICOAT coating HC-FEP provide good high-temperature hardness and resistance to oxidation. They can therefore also be used on hard materials without the addition of coolants.

		2
-	• I ₁ •	

Drill bit dia. range [mm]	No. of drill steps	d₂ [mm]	ا, [mm]	Type HC-FEP 		Description
4–12	9	6	65	166031	1	STB HSS 04-12/6 HC-FEP
4–20	9	8	75	802755	1	STB HSS 04-20/8 HC-FEP
4–30	14	10	100	802762	1	STB HSS 04-30/10 HC-FEP
4–39	13	10	107	166079	1	STB HSS 04-39/10 HC-FEP
6–37	12	10	100	166086	1	STB HSS 06-37/10 HC-FEP

HSS step drills with HICOAT coating HC-FEP, 3-piece set

The set includes three HSS step drills in the versions 4–12 mm (9 steps), 4–20 mm (9 steps), 4–30 mm (14 steps) with a premium HICOAT coating HC-FEP for industrial uses. To ensure reliable torque transmission, all step drills have a three-surface shaft.

The sturdy plastic box protects the tools from dirt and damage. The securing of the HSS step drills facilitates the selection and withdrawal of the tools.



Contents [pcs.]	HC-FEP		Description	
	EAN 4007220			
3	166123	1	SET STB HSS HC-FEP 3	





Countersink tools

HSS conical countersinks



Conical countersinks from PFERD are characterized by their particularly sharp blades that are able to achieve very good results, even at low cutting speeds. The various versions allow for countersinking and deburring when machining various types of materials, even in industrial environments. The UGT version denotes a conical countersink with unequal pitch. To ensure reliable torque transmission, conical countersinks have a three-surface shaft from a countersink diameter of 28 mm.

PFERD also offers conical countersinks with a premium HICOAT coating. Conical countersinks with a HICOAT coating provide good high-temperature hardness and resistance to oxidation. They can therefore also be used without the addition of coolants and on hard materials.

Advantages:

- High stock removal rate and optimum chip removal.
- Burr-free results, even with low cutting speeds.
- Long tool life.
- High surface quality of the workpiece.

Materials that can be worked:

HSS countersink that is suitable for

universal use on almost all materials.

- Steel
- Cast steel
- Stainless steel (INOX)
- Non-ferrous metals
- Cast iron
- Plastics
- Other materials

Applications:

- Chamfering
- Deburring

HSS type

Countersinking

Recommendations for use:

- Select the appropriate type depending on the countersink angle required and the material to be machined.
- Use cutting oil or compressed air as a coolant/lubricant.
- Please refer to the table for the recommended rotational speeds.

Matching tool drives:

- Power drills
- Column drills
- Machine tools
- Robot

Safety note:



To ensure reliable torque transmission, conical countersinks have a three-surface shaft from a countersink diameter of 28 mm.

HSS E Co5 (M35) type



- HSS countersink that is suitable for universal use on almost all materials.
- Long tool life.
- Very good temperature resistance due to Co content.

HSS HICOAT HC-FEP type

Shape

counter-

sinks 90°

HSS

HSS

UGT

HSS

counter-

sinks 60°

counter-

sinks 90°

Advantages

90° screws.

sinks.

Smooth running.

heat dissipation.

applications.

deburring.

Especially well suited

Particularly well suited

for countersinking and

Particularly well suited for

Particularly well suited to

producing exact counter-

Low countersinking force

etry with wide flutes for

for robot and stationary

optimal chip removal and

and a good surface quality.

Specially developed geom-

producing countersinks for



- HSS countersink that is suitable for universal use on almost all materials.
- Very long tool life thanks to premium HICOAT coating.
- Can also be used without coolants and lubricants.



To ensure reliable torque transmission, conical



Recommended rotational speed range [RPM]

To determine the recommended cutting speed range [m/min], please proceed as follows: **O** Select the material group to be machined.

2 Select the type.

3 Establish the cutting speed range.

To determine the recommended rotational speed range [RPM], please proceed as follows:

- Select the required diameter.
- The cutting speed range and the diameter determine the recommended rotational speed range.

Material grou	qu		😢 Туре	Outting speed	
	Non-alloyed construction	Construction steels, carbon steels, tool	HSS	45.20 ()	
Steel, cast steel	steels up to 700 N/mm ²	steels, non-alloyed steels, case-hardened steels, cast steel, alloyed steels	HSSE Co5 HICOAT HC-FEP	15–20 m/min	
	Alloyed construction steels	Tool steels, tempering steels,	HICOAT HC-FEP		
	over 700 N/mm ²	alloyed steels, cast steel	HICOAT HC-FEP	10–15 m/min	
			HSS		
itainless steel INOX)	Rust and acid-resistant steels	Austenitic and ferritic stainless steels	HSSE Co5	10–15 m/min	
inox,			HICOAT HC-FEP		
Non-ferrous		Aluminium allous	HSS		
	Soft non-ferrous metals	Aluminium alloys, brass, copper, zinc	HSSE Co5	15–20 m/min	
netals			HICOAT HC-FEP		
inetails	Hard non-ferrous metals	Bronze, titaniumium/titanium alloys,	HSSE Co5	10–20 m/min	
	hard non-terrous metals	hard aluminium alloys (high Si content)	HICOAT HC-FEP	10-2011/11111	
		Cast iron with flake graphite EN-GJL (GG), with nodular graphite/nodular cast iron	HSS		
Cast iron	Grey cast iron, white cast iron	EN-GJS (GGG), white annealed cast iron	HSSE Co5	10 m/min	
		EN-GJMW (GTW), black cast iron EN- GJMB (GTS)	HICOAT HC-FEP		
lastina	Fibre-reinforced thermoplasti	CS	HSS		
lastics, ther materials	and duroplastics,		HSSE Co5	10–15 m/min	
and matchais	hard rubber, wood		HICOAT HC-FEP		

Example:

Rotational speed range: 170–220 RPM
Cutting speed: 15–20 m/min
Steels up to 700 N/mm ² .
countersink dia. 28.0 mm.
KES HSS DIN 335 90°,
Conical countersink

9	Ocutting speeds [m/min]					
Countersink dia.	10	15	20			
[mm]	Rotational speeds [RPM]					
4.30	800	1,200	1,600			
5.00	640	960	1,280			
5.30	640	960	1,280			
6.00	530	800	1,060			
6.30	530	800	1,060			
7.00	460	680	920			
8.00	400	600	800			
8.30	400	600	800			
10.00	320	470	640			
10.40	320	470	640			
11.50	280	420	560			
12.40	260	390	520			
12.50	260	390	520			
15.00	210	320	420			
16.00	200	300	390			
16.50	190	290	380			
19.00	170	260	340			
20.00	160	240	320			
20.50	150	230	300			
23.00	140	210	280			
25.00	130	200	260			
28.00	110	170	220			
31.00	100	150	200			
37.00	90	140	180			
40.00	80	120	160			




HSS DIN 335 C 90° conical countersinks

High-performance countersink tools with a countersink angle of 90° for countersinking 90° screws for all common materials such as steel, cast steel and non-ferrous metals. To ensure reliable torque transmission, conical countersinks have a three-surface shaft from a countersink diameter of 28 mm.

Materials that can be worked:

steel, cast steel, stainless steel (INOX), non-ferrous metals, cast iron, plastics, other materials



d₁ [mm]	d₂ [mm]	l ₁ [mm]	α	Type HSS	ð	Description
				EAN 4007220		
4.30	4.00	40	90°	164617	1	KES HSS DIN 335 C90° 4,3
5.00	4.00	40	90°	166352	1	KES HSS DIN 335 C90° 5,0
5.30	4.00	40	90°	166369	1	KES HSS DIN 335 C90° 5,3
6.00	5.00	45	90°	166376	1	KES HSS DIN 335 C90° 6,0
6.30	5.00	45	90°	166390	1	KES HSS DIN 335 C90° 6,3
7.00	6.00	50	90°	166406	1	KES HSS DIN 335 C90° 7,0
8.00	6.00	50	90°	166468	1	KES HSS DIN 335 C90° 8,0
8.30	6.00	50	90°	166475	1	KES HSS DIN 335 C90° 8,3
10.00	6.00	50	90°	166505	1	KES HSS DIN 335 C90° 10,0
10.40	6.00	50	90°	166598	1	KES HSS DIN 335 C90° 10,4
11.50	8.00	56	90°	166666	1	KES HSS DIN 335 C90° 11,5
12.40	8.00	56	90°	166673	1	KES HSS DIN 335 C90° 12,4
15.00	10.00	60	90°	166703	1	KES HSS DIN 335 C90° 15,0
16.50	10.00	60	90°	166765	1	KES HSS DIN 335 C90° 16,5
19.00	10.00	63	90°	166772	1	KES HSS DIN 335 C90° 19,0
20.50	10.00	63	90°	166789	1	KES HSS DIN 335 C90° 20,5
23.00	10.00	67	90°	166833	1	KES HSS DIN 335 C90° 23,0
25.00	10.00	67	90°	166840	1	KES HSS DIN 335 C90° 25,0
28.00	12.00	71	90°	166857	1	KES HSS DIN 335 C90° 28,0
31.00	12.00	71	90°	166864	1	KES HSS DIN 335 C90° 31,0
37.00	12.00	90	90°	166871	1	KES HSS DIN 335 C90° 37,0
40.00	15.00	80	90°	166918	1	KES HSS DIN 335 C90° 40,0

HSS DIN 335 C 90° conical countersink sets

The sets include high-performance countersink tools with a countersink angle of 90° for countersinking 90° screws for all common materials such as steel, cast steel and non-ferrous metals. The sturdy plastic box protects the tools from dirt and damage.

Materials that can be worked:

steel, cast steel, stainless steel (INOX), non-ferrous metals, cast iron, plastics, other materials

Ordering notes:



Contents	Contents	Туре		Description	
[pcs.]	tool dia. [mm]	HSS			
		EAN 4007220			
3	6.3 / 10.4 / 16.5	168523	1	SET KES HSS DIN 335 C90° 3	
5	6.3 / 10.4 / 16.5 / 20.5 / 25.0	168585	1	SET KES HSS DIN 335 C90° 5	
6	6.3 / 8.3 / 10.4 / 12.4 / 16.5 / 20.5	168691	1	SET KES HSS DIN 335 C90° 6	

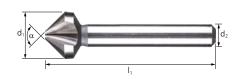


HSSE DIN 335 C 90° conical countersinks, Co5 type

High-performance countersink tools with a countersink angle of 90° for countersinking 90° screws for particularly tough and hard materials such as alloyed and high-strength steel and stainless steel (INOX). To ensure reliable torque transmission, conical countersinks have a three-surface shaft from a countersink diameter of 28 mm. Long tool life and temperature-resistant type due to Co content.

Materials that can be worked:

steel, cast steel, stainless steel (INOX), non-ferrous metals, cast iron, plastics, other materials



d, [mm]	d₂ [mm]	ا، [mm]	α	Type HSSE		Description
				EAN 4007220		
4.30	4.00	40	90°	167250	1	KES HSSE DIN 335 C90° 4,3
5.00	4.00	40	90°	167335	1	KES HSSE DIN 335 C90° 5,0
5.30	4.00	40	90°	167359	1	KES HSSE DIN 335 C90° 5,3
6.00	5.00	45	90°	167373	1	KES HSSE DIN 335 C90° 6,0
6.30	5.00	45	90°	167397	1	KES HSSE DIN 335 C90° 6,3
8.00	6.00	50	90°	167427	1	KES HSSE DIN 335 C90° 8,0
8.30	6.00	50	90°	167434	1	KES HSSE DIN 335 C90° 8,3
10.00	6.00	50	90°	167458	1	KES HSSE DIN 335 C90° 10,0
10.40	6.00	50	90°	167472	1	KES HSSE DIN 335 C90° 10,4
11.50	8.00	56	90°	167687	1	KES HSSE DIN 335 C90° 11,5
12.40	8.00	56	90°	168004	1	KES HSSE DIN 335 C90° 12,4
15.00	10.00	60	90°	168035	1	KES HSSE DIN 335 C90° 15,0
16.50	10.00	60	90°	168134	1	KES HSSE DIN 335 C90° 16,5
19.00	10.00	63	90°	168219	1	KES HSSE DIN 335 C90° 19,0
20.50	10.00	63	90°	168226	1	KES HSSE DIN 335 C90° 20,5
23.00	10.00	67	90°	168233	1	KES HSSE DIN 335 C90° 23,0
25.00	10.00	67	90°	168240	1	KES HSSE DIN 335 C90° 25,0
28.00	12.00	71	90°	168257	1	KES HSSE DIN 335 C90° 28,0
31.00	12.00	71	90°	168264	1	KES HSSE DIN 335 C90° 31,0

HSSE DIN 335 C 90° conical countersink sets, Co5 type

The sets include high-performance countersink tools with a countersink angle of 90° for countersinking 90° screws for particularly tough and hard materials such as alloyed and high-strength steel and stainless steel (INOX). Long tool life and temperature-resistant type due to Co content. The sturdy plastic box protects the tools from dirt and damage.

Materials that can be worked:

steel, cast steel, stainless steel (INOX), non-ferrous metals, cast iron, plastics, other materials

Ordering notes:



Contents [pcs.]	Contents tool dia. [mm]	Type HSSE		Description
		EAN 4007220		
3	6.3 / 10.4 / 16.5	168714	1	SET KES HSSE DIN 335 C90° 3
5	6.3 / 10.4 / 16.5 / 20.5 / 25.0	168738	1	SET KES HSSE DIN 335 C90° 5
6	6.3 / 8.3 / 10.4 / 12.4 / 16.5 / 20.5	168745	1	SET KES HSSE DIN 335 C90° 6



HSS DIN 335 C 90° conical countersinks with HICOAT coating HC-FEP

High-performance countersink tools with a countersink angle of 90° for countersinking 90° screws for particularly tough and hard materials such as alloyed and high-strength steel and stainless steel. To ensure reliable torque transmission, conical countersinks have a three-surface shaft from a countersink diameter of 28 mm. Thanks to the HICOAT coating HC-FEP, they have high hardness and wear resistance. They are very temperature resistant and have a particularly long tool life. They can also be used in a higher cutting speed range and without coolants and lubricants.

Materials that can be worked:

steel, cast steel, stainless steel (INOX), non-ferrous metals, cast iron, plastics, other materials

d ₁ [mm]	d₂ [mm]	l ₁ [mm]	α	Type HC-FEP	ð	Description
6.30	5.00	45	90°	073728	1	KES HSS DIN 335 C90° HC-FEP 6,3
8.30	6.00	50	90°	168295	1	KES HSS DIN 335 C90° HC-FEP 8,3
10.40	6.00	50	90°	168301	1	KES HSS DIN 335 C90° HC-FEP 10,4
12.40	8.00	56	90°	168318	1	KES HSS DIN 335 C90° HC-FEP 12,4
15.00	10.00	60	90°	168325	1	KES HSS DIN 335 C90° HC-FEP 15,0
16.50	10.00	60	90°	168356	1	KES HSS DIN 335 C90° HC-FEP 16,5
19.00	10.00	63	90°	168387	1	KES HSS DIN 335 C90° HC-FEP 19,0
20.50	10.00	63	90°	168417	1	KES HSS DIN 335 C90° HC-FEP 20,5
23.00	10.00	67	90°	168455	1	KES HSS DIN 335 C90° HC-FEP 23,0
25.00	10.00	67	90°	168462	1	KES HSS DIN 335 C90° HC-FEP 25,0
31.00	12.00	71	90°	168479	1	KES HSS DIN 335 C90° HC-FEP 31,0

HSS DIN 335 C 90° conical countersink sets with HICOAT coating HC-FEP

The sets include high-performance countersink tools with a countersink angle of 90° for countersinking 90° screws for particularly tough and hard materials such as alloyed and high-strength steel and stainless steel (INOX). Thanks to the HICOAT coating HC-FEP, they have high hardness and wear resistance. They are very temperature resistant and have a particularly long tool life. They can also be used in a higher cutting speed range and without coolants and lubricants. The sturdy plastic box protects the tools from dirt and damage.

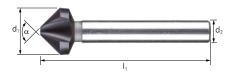
Materials that can be worked:

steel, cast steel, stainless steel (INOX), non-ferrous metals, cast iron, plastics, other materials

Ordering notes:



Contents [pcs.]	Contents tool dia. [mm]	Type HC-FEP		Description
		EAN 4007220		
3	6.3 / 10.4 / 16.5	168752	1	SET KES HSS DIN 335 C90° 3 HC-FEP
5	6.3 / 10.4 / 16.5 / 20.5 / 25.0	168769	1	SET KES HSS DIN 335 C90° 5 HC-FEP
6	6.3 / 8.3 / 10.4 / 12.4 / 16.5 / 20.5	168776	1	SET KES HSS DIN 335 C90° 6 HC-FEP




Countersink tools HSS conical countersinks with unequal pitch



UGT HSS DIN 335 C 90° conical countersinks with unequal pitch

High-performance countersink tools with a countersink angle of 90° for countersinking 90° screws for all common materials such as steel, cast steel and non-ferrous metals. Conical countersinks with unequal pitch (UGT) are characterized by a specially developed geometry with wide flutes, which enables optimal chip removal and heat dissipation, smooth running and optimum results. To ensure reliable torque transmission, conical countersinks have a three-surface shaft from a countersink diameter of 28 mm.



Materials that can be worked:

.

steel, cast steel, stainless steel (INOX), non-ferrous metals, cast iron, plastics, other materials

.

d1	d ₂	I,	α	Туре		Description
[mm]	[mm]	[mm]		HSS UGT		
				EAN 4007220		
6.30	5.00	45	90°	420447	1	UGT HSS DIN 335 C90° 6,3
8.30	6.00	50	90°	420454	1	UGT HSS DIN 335 C90° 8,3
10.40	6.00	50	90°	420461	1	UGT HSS DIN 335 C90° 10,4
12.40	8.00	56	90°	420478	1	UGT HSS DIN 335 C90° 12,4
15.00	10.00	60	90°	420485	1	UGT HSS DIN 335 C90° 15,0
16.50	10.00	60	90°	420492	1	UGT HSS DIN 335 C90° 16,5
19.00	10.00	63	90°	420508	1	UGT HSS DIN 335 C90° 19,0
20.50	10.00	63	90°	420515	1	UGT HSS DIN 335 C90° 20,5
23.00	10.00	67	90°	420522	1	UGT HSS DIN 335 C90° 23,0
25.00	10.00	67	90°	420539	1	UGT HSS DIN 335 C90° 25,0
31.00	12.00	71	90°	420546	1	UGT HSS DIN 335 C90° 31,0

UGT HSS DIN 335 C 90° conical countersink sets with unequal pitch

The sets include high-performance countersink tools with a countersink angle of 90° for countersinking 90° screws for all common materials such as steel, cast steel and non-ferrous metals. Conical countersinks with unequal pitch (UGT) are characterized by a specially developed geometry with wide flutes, which enables optimal chip removal and heat dissipation, smooth running and optimum results. The sturdy plastic box protects the tools from dirt and damage.

Materials that can be worked:

steel, cast steel, stainless steel (INOX), non-ferrous metals, cast iron, plastics, other materials

Ordering notes:



Contents	Contents	Туре	Type De	Description	
[pcs.]	tool dia. [mm]	HSS UGT			
		EAN 4007220			
3	6.3 / 10.4 / 16.5	420669	1	SET UGT HSS DIN 335 C90° 3TLG	
5	6.3 / 10.4 / 16.5 / 20.5 / 25.0	420676	1	SET UGT HSS DIN 335 C90° 5TLG	
6	6.3 / 8.3 / 10.4 / 12.4 / 16.5 / 20.5	420683	1	SET UGT HSS DIN 335 C90° 6TLG	

Countersink tools HSS conical countersinks with unequal pitch



UGT HSSE DIN 335 C 90° conical countersinks with unequal pitch, Co5 type

High-performance countersink tools with a countersink angle of 90° for countersinking 90° screws for particularly tough and hard materials such as alloyed and high-strength steel and stainless steel (INOX). Conical countersinks with unequal pitch (UGT) are characterized by a specially developed geometry with wide flutes, which enables optimal chip removal and heat dissipation, smooth running and optimum results. To ensure reliable torque transmission, conical countersinks have a three-surface shaft from a countersink diameter of 28 mm. Long tool life and temperature-resistant type due to Co content.

Materials that can be worked:

steel, cast steel, stainless steel (INOX), non-ferrous metals, cast iron, plastics, other materials

d₁ [mm]	d₂ [mm]	ا ₁ [mm]	α	Type HSSE UGT		Description
6.30	5.00	45	90°	420553	1	UGT HSSE DIN 335 C90° 6,3
8.30	6.00	50	90°	420560	1	UGT HSSE DIN 335 C90° 8,3
10.40	6.00	50	90°	420577	1	UGT HSSE DIN 335 C90° 10,4
12.40	8.00	56	90°	420584	1	UGT HSSE DIN 335 C90° 12,4
15.00	10.00	60	90°	420591	1	UGT HSSE DIN 335 C90° 15,0
16.50	10.00	60	90°	420607	1	UGT HSSE DIN 335 C90° 16,5
19.00	10.00	63	90°	420614	1	UGT HSSE DIN 335 C90° 19,0
20.50	10.00	63	90°	420621	1	UGT HSSE DIN 335 C90° 20,5
23.00	10.00	67	90°	420638	1	UGT HSSE DIN 335 C90° 23,0
25.00	10.00	67	90°	420645	1	UGT HSSE DIN 335 C90° 25,0
31.00	12.00	71	90°	420652	1	UGT HSSE DIN 335 C90° 31,0

UGT HSSE DIN 335 C 90° conical countersink sets with unequal pitch, Co5 type

The sets include high-performance countersink tools with a countersink angle of 90° for countersinking 90° screws for particularly tough and hard materials such as alloyed and high-strength steel and stainless steel (INOX). Long tool life and temperature-resistant type due to Co content. Conical countersinks with unequal pitch (UGT) are characterized by a specially developed geometry with wide flutes, which enables optimal chip removal and heat dissipation, smooth running and optimum results. The sturdy plastic box protects the tools from dirt and damage.

Materials that can be worked:

Ordering notes:

steel, cast steel, stainless steel (INOX), non-ferrous metals, cast iron, plastics, other materials



Contents [pcs.]	Contents tool dia. [mm]	Type HSSE UGT		Description
3	6.3 / 10.4 / 16.5	420690	1	SET UGT HSSE DIN 335 C90° 3TLG
5	6.3 / 10.4 / 16.5 / 20.5 / 25.0	420706	1	SET UGT HSSE DIN 335 C90° 5TLG
6	6.3 / 8.3 / 10.4 / 12.4 / 16.5 / 20.5	420713	1	SET UGT HSSE DIN 335 C90° 6TLG






HSS DIN 334 C 60° conical countersinks


High-performance countersink tools with a countersink angle of 60° for deburring all common materials such as steel, cast steel and non-ferrous metals.

Materials that can be worked:

steel, cast steel, stainless steel (INOX), non-ferrous metals, cast iron, plastics, other materials



d ₁	d₂	I ₁	α	Туре	\square	Description
[mm]	[mm]	[mm]		HSS		
				EAN 4007220		
6.30	5.00	45	60°	168783	1	KES HSS DIN 334 C60° 6,3
8.00	6.00	50	60°	168790	1	KES HSS DIN 334 C60° 8,0
10.00	6.00	50	60°	168806	1	KES HSS DIN 334 C60° 10,0
12.50	8.00	56	60°	168813	1	KES HSS DIN 334 C60° 12,5
16.00	10.00	63	60°	168837	1	KES HSS DIN 334 C60° 16,0
20.00	10.00	67	60°	168844	1	KES HSS DIN 334 C60° 20,0
25.00	10.00	71	60°	168851	1	KES HSS DIN 334 C60° 25,0



Countersink tools

HSS flat countersinks



High-performance flat countersinks made from HSS according to DIN 373 for countersinking cylinder head and hexagon screws as well as nuts. Flat countersinks have a cylindrical design. The cylindrical pin in the relevant quality grades of fine, medium or tapping hole ensures coaxial alignment of the countersink to the bore.

Advantages:

- Very high stock removal rate.
- Optimum chip removal.
- Burr-free results.
- Long tool life.
- Smooth operation.
- Good surface quality.

Materials that can be worked:

- Steel
- Cast steel
- Stainless steel (INOX)
- Non-ferrous metals
- Cast iron
- Plastics
- Other materials

Applications:

 Produce flat countersinks in the quality grades fine (F), medium (M) and tapping hole (GKL).

Recommendations for use:

Please observe the recommended rotational speed.

Matching tool drives:

- Power drills
- Column drills
- Machine tools
- Robot

Quality grade fine (F)



Flat countersinks with the quality grade of fine are suitable for producing flat countersinks at through holes or blind holes in the tolerance range of fine with high mounting accuracy.

Quality grade medium (M)

Flat countersinks with the quality grade medium are suitable for producing flat countersinks at through holes or blind holes in the tolerance range of medium with extended mounting accuracy.

For tapping hole (GKL)



 Flat countersinks for the tapping hole are suitable for producing flat countersinks at core holes for female threads.





Recommended rotational speed range [RPM]

To determine the recommended cutting speed range [m/min], please proceed as follows:

• Select the material group to be machined.

- Select the type.Stablish the cutting speed range.

To determine the recommended rotational speed range [RPM], please proceed as follows:

- Select the required diameter.
- The cutting speed range and the diameter determine the recommended rotational speed range.

Material group	ир	😢 Туре	Cutting speed		
	e. 1		fine (F)		
	Steels up to 700 N/mm ²		medium (M)	10–20 m/min	
Steel, cast steel		Construction steels, carbon steels, tool steels, alloyed and non-alloyed steels,	tapping hole (GKL)		
	Steels	case-hardened steels, cast steel	fine (F)		
	over 700 N/mm ²		medium (M)	10–15 m/min	
			tapping hole (GKL)		
Stainless steel	Rust and acid-resistant	Austenitic and	fine (F)		
(INOX)	steels	ferritic stainless steels	medium (M)	10–15 m/min	
(tapping hole (GKL)		
		Aluminium alloys,	fine (F)		
	Soft non-ferrous metals	brass, copper, zinc	medium (M)	15–20 m/min	
Non-ferrous		· · · · · · · · · · · · · ·	tapping hole (GKL)		
metals		Bronze, titaniumium/titanium alloys,	fine (F)		
	Hard non-ferrous metals	hard aluminium alloys (high Si con-	medium (M)	10–20 m/min	
		tent)	tapping hole (GKL)		
		Cast iron with flake graphite EN-GJL (GG), with nodular graphite/nod-	fine (F)		
Cast iron	Grey cast iron, white cast iron	ular cast iron EN-GJS (GGG), white	medium (M)	10 m/min	
		annealed cast iron EN-GJMW (GTW), black cast iron EN-GJMB (GTS)	tapping hole (GKL)		
Disation	Fibre-reinforced thermopla	stics	fine (F)		
Plastics, other materials	and duroplastics,		medium (M)	10–15 m/min	
	hard rubber, wood		tapping hole (GKL)		

Example:

Flat countersink	0	េ	Cutting speeds [m/mi	n]
FLS HSS DIN 373 15,0 F,	Countersink dia.	10	15	20
Flat countersink dia. 15 mm.	[mm]	R	otational speeds [RPN	1]
Steels up to 700 N/mm ² . Cutting speed: 10–20 m/min	6.00	530	795	1,060
Rotational speed range: 220–440 RPM	8.00	400	600	800
	10.00	320	480	640
	11.00	290	435	580
	15.00	220	330	440
	18.00	180	270	360
	20.00	160	240	320



HSS DIN 373 flat countersink quality grade fine for through hole

High-performance countersink tools for through holes with the quality grade fine (F) according to ISO 273.

Materials that can be worked:

steel, cast steel, stainless steel (INOX), non-ferrous metals, cast iron, plastics, other materials



d₁ [mm]	d₂ [mm]	d₃ [mm]	l ₁ [mm]	Type F EAN 4007220		Description
6	5	3.2	71	168868	1	FLS HSS DIN 373 6,0 F
8	5	4.3	71	168912	1	FLS HSS DIN 373 8,0 F
10	8	5.3	80	168929	1	FLS HSS DIN 373 10,0 F
11	8	6.4	80	168936	1	FLS HSS DIN 373 11,0 F
15	12.5	8.4	100	168943	1	FLS HSS DIN 373 15,0 F
18	12.5	10.5	100	168950	1	FLS HSS DIN 373 18,0 F
20	12.5	13.0	100	168981	1	FLS HSS DIN 373 20,0 F

HSS DIN 373 flat countersink quality grade medium for through hole

High-performance countersink tools for through holes with the quality grade medium (M) according to ISO 273.



Materials that can be worked:

steel, cast steel, stainless steel (INOX), non-ferrous metals, cast iron, plastics, other materials

d ₁	d ₂	d ₃	l ₁	Туре		Description
[mm]	[mm]	[mm]	[mm]	M		
				EAN 4007220		
6	5	3.4	71	169025	1	FLS HSS DIN 373 6,0 M
8	5	4.5	71	169087	1	FLS HSS DIN 373 8,0 M
10	8	5.5	80	169100	1	FLS HSS DIN 373 10,0 M
11	8	6.6	80	169124	1	FLS HSS DIN 373 11,0 M
15	12.5	9.0	100	169155	1	FLS HSS DIN 373 15,0 M
18	12.5	11.0	100	169162	1	FLS HSS DIN 373 18,0 M
20	12.5	13.5	100	169179	1	FLS HSS DIN 373 20,0 M

Countersink tools HSS flat countersinks



HSS DIN 373 flat countersinks for tapping hole

High performance countersink tools with guide pilots for the tapping hole (GKL).

Materials that can be worked:

steel, cast steel, stainless steel (INOX), non-ferrous metals, cast iron, plastics, other materials



d₁ [mm]	d₂ [mm]	d₃ [mm]	ا، [mm]	Type GKL EAN 4007220	ð	Description
6	5.0	2.5	71	169186	1	FLS HSS DIN 373 6,0 GKL
8	5.0	3.3	71	169193	1	FLS HSS DIN 373 8,0 GKL
10	8.0	4.2	80	169209	1	FLS HSS DIN 373 10,0 GKL
11	8.0	5.0	80	169216	1	FLS HSS DIN 373 11,0 GKL
15	12.5	6.8	100	169223	1	FLS HSS DIN 373 15,0 GKL
18	12.5	8.5	100	169278	1	FLS HSS DIN 373 18,0 GKL
20	12.5	10.2	100	169308	1	FLS HSS DIN 373 20,0 GKL



Countersink tools TC ground contact countersinks



PFERD produces TC ground contact countersinks flexibly and precisely according to the customer's specifications. They are used to produce precisely circular ground contact points. Compared to the use of brushes, not only are precise ground contact points achieved, but also high surface qualities for optimum conductivity. Thanks to their depth gauge, the stock removal is predefined extremely precisely. The tools meet the guidelines from well-known manufacturers from aircraft construction since they were developed together with aircraft manufacturers in order to be used in the manufacture and maintenance of airplanes and helicopters.



Contact us in order to develop your individual tool solution together with us. Our worldwide sales addresses and contact details can be found at www.pferd.com.

Advantages:

- Special solution for producing precisely defined circular ground contact points.
- Low contact resistance/top conductivity due to milled surface instead of brushed surface and chips instead of dust.
- Precisely defined stock removal thanks to depth gauge.
- Good dimensional accuracy compared to the brush.
- Extremely high tool life with consistent quality from the first to the last use.
- Flexible tool design according to the customer's wishes with close tolerances.
- Coordinated drive and tool from a single source.

Materials that can be worked:

- Aluminium
- Painted or otherwise treated surfaces

Recommendations for use:

Use the TC ground contact countersinks with a rotational speed of 400 RPM.

Abbreviation	Description	Value
Freely selectable par	rameters	
d ₁	Ground point dia.	8 mm to 20 mm
d ₃	Pilot dia.	> 2.5 mm
Fixed parameters		
d ₂	Shank dia.	3 mm
d ₄	Outer dia.	d ₁ + 2 mm
r	Radius	0.5 mm
I ₁	Total length	50 mm
l ₂	Countersink length	10 mm
l ₃	Pilot length	1.5 mm



Matching tool drives:

1 TM-B DEB 1/004 45° S3

Rotational speed: max. 400 RPM Power: 2 watts



SP = keyless fast clamping system

= changing tools with 2 keys S

Description	Art. no.	EAN 4007220	Rotational speed [RPM]	Set/ Hand- piece	Power output [watts]	Secondary voltage [Volt]	Collet group	Net weight [kg]
TM-B DEB 1/004 SET 45° S3	87501526	140963	400	0	2	3.7	18	1.65
TM-B DEB 1/004 SET 90° S3	87501527	141106	400	0	2	3.7	18	1.65
TM-B DEB 1/004 SET SP3	87501528	141441	400	Ø	2	3.7	20	1.65

25 30

2 TM-B DEB 1/004 90° S3

Power: 2 watts

23

Rotational speed: max. 400 RPM

281

Contact us for further information on these special tool drives.

Our worldwide sales addresses and contact data can be found at www.pferd.com.

③ TM-B DEB 1/004 SP3

Rotational speed: max. 400 RPM Power: 2 watts



modifications.
Subject to technical
~

www.pferd.com · info@pferd.com PFERD quality certified according to ISO 9001